TURF SEED GUIDE

Quality Seeds +



SEED FOR

GREENER

OUR PRODUCTS

QS PRO TURF MIXES HYDRAULIC MULCHES



SUN & SHADE

ClassicTuri

COVERS 40m' FOR A NEW LAWN

ROADSIDE & NATURALIZATION MIXES

NATIVE SEEDS

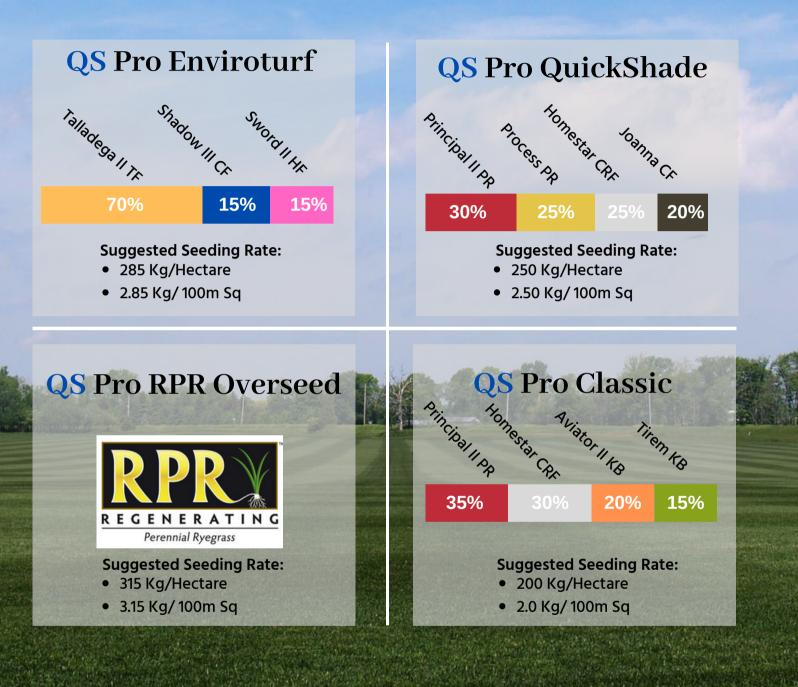
PACKAGED LAWN SEED

BULK LAWN SEED









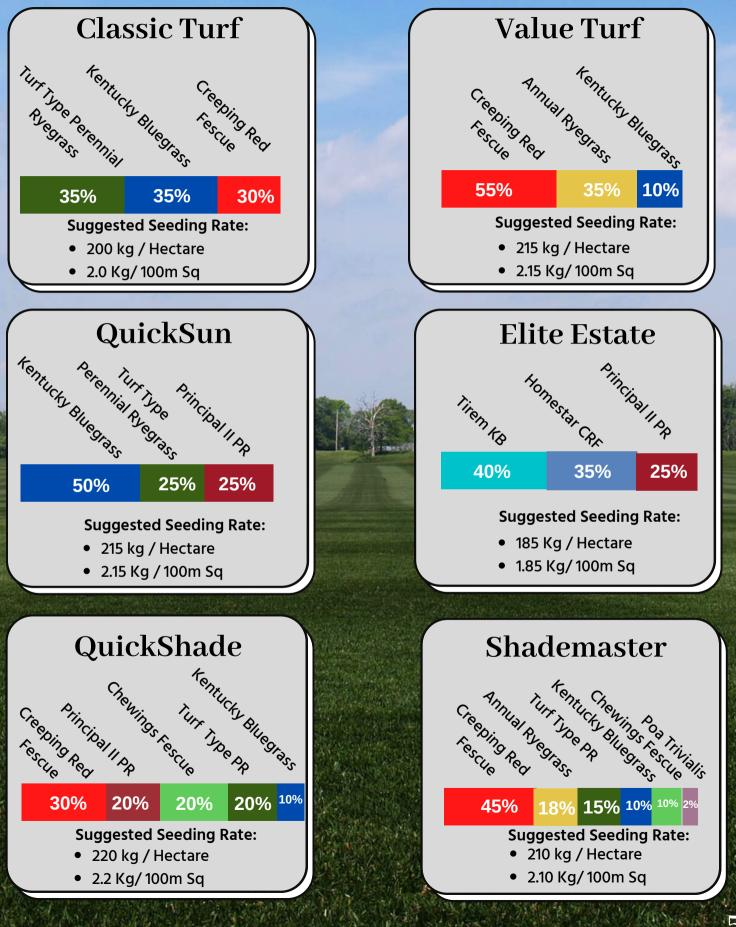
RTF - Rhizomatous Tall Fescue

- PR Perennial Ryegrass
- KB Kentucky Bluegrass

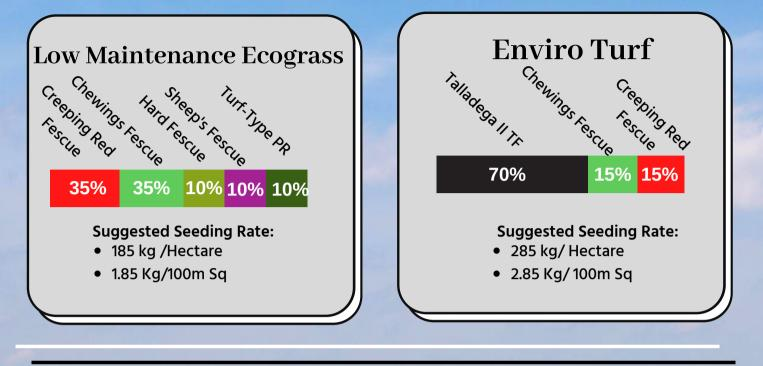
- Legend
- CRF Creeping Red Fescue
- CF Chewings Fescue
- HF Hard Fescue
- RPR Regenerating Perennial Ryegrass
- SF Sheep's Fescue

4

Bulk Lawn Seed



Bulk Lawn Seed



<u>Quality Bulk Lawn Seed Bins</u>

Quality bulk bins are available for customers purchasing 1,000kg annualy. Bins are built with sturdy wood construction, and have three plexi-glass seed compartments. Seed colour coating is also available for easy identification.


Terms and Conditions


- Products are available in 10kg and 25kg bags
- Freight is prepaid on orders of 1000kgs or more. All other orders FOB Vaughan, Ontario. Some exceptions may apply
- All products and prices are subject to availability and market changes
- Custom mixes are available on request




- 1.5 stand up bags
- Each package contains the highest quality (germination & purity) turf seeds available
- Exceeds the Canadian standard for retail seeds
- Bags are durable plastic, bilingual and printed on both sides in full colour
- 1.5kg bags are packed in balers of 10
- 500g packages of White Dutch Clover are also available









Classic Turf

- 35% Turf Type Perennial Ryegrass
- 35% Kentucky Bluegrass
- 30% Creeping Red Fescue

A Quality, all-purpose mixture for sun or shade that is ideal for home lawns

QuickGrass

- 60% Turf Type Perennial Ryegrass
- 20% Kentucky Bluegrass
- 20% Creeping Red Fescue

Quick Germinating grass ideal for quick repair and lawn thickening

QuickShade

- 30% Creeping Red Fescue
- 20% Principal II Perennial Ryegrass
- 20% Turf Type Perennial Ryegrass
- 20% Chewings Fescue
- 10% Kentucky Bluegrass

Quick Germinating grass for a quality lawn in shady conditions

Hydraulic Mulches

- Cellulose Mulch
- Flexterra HP-FGM
- ProMatrix EFM
- ProGanics Dual
- ProGanics Biotic Soil Media
- BFM
- Wood, Wood with Tack

- Blend, Blend with Tack
- **FlocLoc Tackifier**
- BioPrime
- **BioCover ADC**
- CoverGrow
- 50/50 Wood/Cellulose
- Jumpstart Growth Stimulant



Also Available

- Cover Crops
- Native Seeds
- Wildflower Seeds
- Sod Staples
- Fertilizer

Custom Seed mixtures and individual species are available upon request.

MTO Roadside

- 52% Creeping Red Fescue
- 35% Perennial Ryegrass
- 10% Kentucky Bluegrass
- 3% White Clover

Suggested Seeding Rate: 170 Kg / Hectare 17 Kg / 1000 sq m

Roadside & Naturalization Mixes

Crown Vetch

- 66% Creeping Red Fescue
- 34% Coated Crown Vetch

Suggested Seeding Rate: 140 Kg / Hectare 14 Kg / 1000 sq m

Seeders Choice

- 40% Perennial Ryegrass
- 30% Kentucky Bluegrass
- 30% Creeping Red Fescue

Suggested Seeding Rate: 210 Kg / Hectare 21Kg / 1000 sq m

Stabilizer

- 25% Tall Fescue
- 15% Perennial Ryegrass
- 15% Creeping Red Fescue
- 15% Timothy
- 10% Kentucky Bluegrass
- 10% White Clover
- 10% Birdsfoot Trefoil

Suggested Seeding Rate: 120 Kg / Hectare 12 Kg / 1000 sq m

QS Pro Seeders Choice

- 40% Principal II PR
- 30% Aviator II KB
- 30% Homestar CRF

Suggested Seeding Rate: 210 Kg / Hectare 21 Kg / 1000 sq m

Roadside & Naturalization Mixes

Salt Tolerant

- 35% Tall Fescue
- 25% Fults II Alkaligrass
- 15% Creeping Red Fescue
- 15% Perennial Ryegrass
- 10% Hard Fescue

Suggested Seeding Rate: 170 Kg / Hectare 17Kg / 1000 sq m

Upland Naturalization

- 15% Alfalfa
- 15% Creeping Red Fescue
- 10% Chewings Fescue
- 10% Kentucky Bluegrass
- 15% Perennial Ryegrass
- 5% Sweet Clover
- Suggested 8% Meadow Fescue Seeding Rate:
- 7% Hard Fescue
- 120 Kg/Hectare 12 Kg/ 1000 sq m 5% Red Clover
- 5% Colonial Bentgrass
- 5% White Clover

Greenfield Alternate

- 30% Tall Fescue
- 15% Timothy
- 15% Creeping Red Fescue
- 10% White Clover
- 10% Perennial Ryegrass
- 10% Kentucky Bluegrass
 - 10% Chewings Fescue

Suggested Seeding Rate: 135 Kg/Hectare 13.5 Kg/1000 sq m



Quality Seeds

USEFUL CALCULATIONS

- 1 Acre = 43,560 Ft
- 1 Acre = 4,046.86 m
- 1 Acre = 0.4047 Hectares

J

- 1 Kg = 2.2046 Pounds
- 1 Ft = 0.09 m



9 0 5 - 8 5 6 - 7 3 3 3 W W W . Q U A L I T Y S E E D S . C A S U P P O R T @ Q U A L I T Y S E E D S . C A

